WORD GIRDLETM: Word Placement Rules

- 1. There may never be more than 7 words in The Girdle.
- 2. Each word in The Girdle must be 2 to 7 letters in length.
- 3. Words are read orthogonally from left to right and top to bottom.
- 4. Each word must be scored immediately after it is placed.
- 5. Words 2 to 7 must use at least one letter from another word already in The Girdle.
- During a turn, letters may only be placed where they will create NEW words; eg. an 'S' may NOT be added to the end of a word to lengthen it during a later turn, BUT and 'S' could be place next to a

letter such as 'I' or 'U' in another word to create a NEW word such as 'IS' or 'US'.

7. Words must be valid according to a published print or online dictionary.

A-Z	(2)	Length Bonus/Penalty
		Words VP 7 6 5 4 3 2 Total
	$(\mathbf{B}_{\mathbf{A}})$	1 TAXICAB 19 +10 +5 +3 0 -2 -5 29
		2 VEXED 16 +10 +5 +3 0 -2 -5 19
		3 SAC 9 +10 +5 +3 0 -5 -10 4
	and a second a second a second a second a second a second a	
(\mathbf{z}) (\mathbf{z}) (\mathbf{B}) (\mathbf{D}) (\mathbf{A}) (\mathbf{M})		5 BULLY 16 +35 +15 +5 0 -15 -25 21
	and the and	6 FUZZY 18 +50 +25 +5 0 -20 -35 23
		7 BOTTOMS 19 +75 +40 +5 0 -25 -50 94
		Share your #WordGirdle, score, and a sentence, haiku or limerick that uses the words in your solution! Words
	\sim	
	S FUZZY	IVP 2 VP 3 VP 4 VP A E I N R B C D F G J K P Q O U S T H L M Y V W X Z
SUPPLY	WORD GIRDLE [™]	SCORE
Vowels: 10 5 5 Your Difficulty Rating: 1 2 3 4 5	WG-GREY-0001	How to Play, Tips & Tricks at https://wordgirdle.com ©2024 Bright Idea Lab Inc. All rights reserved.

Copyright 2023 - 2025 Bright Idea Lab Inc. All rights reserved. Page 1

- A. Locate the 1st word icon in the
- Word Girdle this is where
- your 1st word MUST be placed.
- B. 1) Select 2 to 7 letters from the A-Z section to make a word of 2 to 7 letters in the 1st word column or row in the Word Girdle.

2) Place your selected letters in the spaces of the 1st word column or row, coloring the A-Z letters in as you use them in

your word.

- C. Add your word to the 1st row of the Score tracker; tally the VP values of the letters: determine the word Length Bonus / Penalty, and calculate your word Total score.
- D. For each letter you used and colored in, activate an additional letter in the Supply by coloring in the dot below the

letter. Activated letters are available for use in words 2 to 7.

E. Locate the 2^{nd} word icon in the Word Girdle - this is where you MUST place your 2nd word. 1) Select 1 to 6 letters from the A-Z section and / or the activated Supply section to make a word of 2 to 7 letters in the 2nd word column or row. Your 2nd word MUST use a letter placed in your 1st word.

2) Place your selected letters in the spaces of the 2nd word column or row. coloring the letters in as you use them in your word.

F. Add your word to the 2nd row of the Score tracker, tally the VP values of the letters. determine the word Length Bonus / Penalty and calculate your word Total score.

Total

-5

-5

Sub-Total

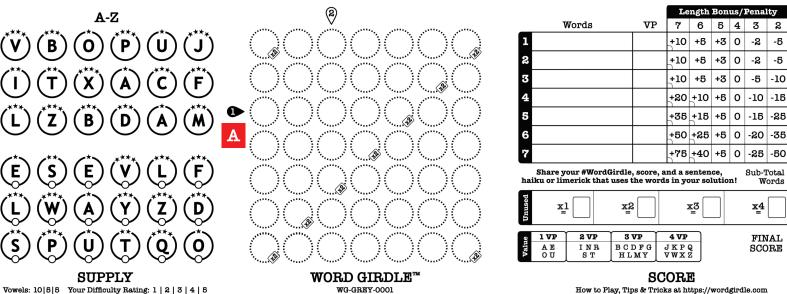
x4

FINAL

SCORE

Words

+3 0 -2



How to Play, Tips & Tricks at https://wordgirdle.com ©2024 Bright Idea Lab Inc. All rights reserved.

- G. For each letter you used and colored in. activate an additional letter in the Supply by coloring in the dot below the letter.
- H. Continue selecting letters. placing words, scoring your words and activating letters until you have placed EXACTLY 7 words in the Word Girdle.
- Tally your word scores to arrive I.

at your Sub-Total Words.

- J. For each word of 6 or 7 letters in length that you placed in the Word Girdle, cross out 1 unused letter in the A-Z or Supply sections; as you cross out the unused letter(s), color in the dot in the bottom left corner of the Length Bonus / Penalty box for the word - this helps lower the Unused letter total used to calculate vour final score.
- K. Count the unused letters of each VP value remaining in the A-Z and Supply, then add the counts to the appropriate boxes of the Unused row and multiply each total by its VP value.
- L. Total the Unused letter subtotals of each VP value in the far right box of the Unused row.
- M. Subtract the Unused total from the Sub-Total Words to arrive at

- N. Rate the difficulty of the Word Girdle.
- O. Write a sentence, haiku or limerick using the words in your solution.
- P. Share your sentence, haiku or limerick and a picture of your solution with your Word Girdle friends!

- A. Locate the 1st word icon in the Word Girdle – this is where your 1st word MUST be placed.
- B. 1) Select 2 to 7 letters from the A-Z section to make a word of 2 to 7 letters in the 1st word column or row in the Word Girdle.


2) Place your selected letters in the spaces of the 1st word column or row, coloring the A-Z letters in as you use them in your word.

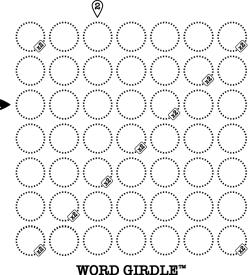
- C. Add your word to the 1st row of the Score tracker; tally the VP values of the letters; determine the word Length Bonus / Penalty, and calculate your word Total score.
- D. For each letter you used and colored in, activate an additional letter in the Supply by coloring in the dot below the

letter. Activated letters are available for use in words 2 to 7.

E. Locate the 2nd word icon in the Word Girdle – this is where you MUST place your 2nd word.
1) Select 1 to 6 letters from the A-Z section and / or the activated Supply section to make a word of 2 to 7 letters in the 2nd word column or row. Your 2nd word MUST use a letter placed in your 1st word. 2) Place your selected letters in the spaces of the 2nd word column or row, coloring the letters in as you use them in your word.

F. Add your word to the 2nd row of the Score tracker, tally the VP values of the letters, determine the word Length Bonus / Penalty and calculate your word Total score.







				Le	Length Bonus/Penalty						
	T	Words	VP	7	6	5	4	3	8	Total	
1				+10	+5	+3	0	-2	-5		
ຂ				+10	+5	+3	0	-ଅ	-5		
3				+10	+5	+3	0	-5	-10		
4				+20	+10	+5	0	-10	-15		
5				+35	+15	+5	0	-15	-25		
6				+50	+25	+5	0	-20	-35		
7				+75	+40	+5	0	-25	-50		
Share your #WordGirdle, score, and a sentence, Sub-Total haiku or limerick that uses the words in your solution! Words											
Unused	x]	ı	x2	:	x <u>3</u>			x4			
Value	1 VP A E O U	2 VP I N R S T	3 VP B C D F G H L M Y	4 VP J K P V W X	ð			FIN SCC	IAL DRE		

SCORE How to Play, Tips & Tricks at https://wordgirdle.com ©2024 Bright Idea Lab Inc. All rights reserved.

- G. For each letter you used and colored in, activate an additional letter in the Supply by coloring in the dot below the letter.
- H. Continue selecting letters, placing words, scoring your words and activating letters until you have placed EXACTLY 7 words in the Word Girdle.
- I. Tally your word scores to arrive

at your Sub-Total Words.

- J. For each word of 6 or 7 letters in length that you placed in the Word Girdle, cross out 1 unused letter in the A-Z or Supply sections; as you cross out the unused letter(s), color in the dot in the bottom left corner of the Length Bonus / Penalty box for the word — this helps lower the Unused letter total used to calculate your final score.
- K. Count the unused letters of each VP value remaining in the A-Z and Supply, then add the counts to the appropriate boxes of the Unused row and multiply each total by its VP value.
- L. Total the Unused letter subtotals of each VP value in the far right box of the Unused row.
- M. Subtract the Unused total from the Sub-Total Words to arrive at

- N. Rate the difficulty of the Word Girdle.
- 0. Write a sentence, haiku or limerick using the words in your solution.
- P. Share your sentence, haiku or limerick and a picture of your solution with your Word Girdle friends!

- A. Locate the 1st word icon in the Word Girdle – this is where your 1st word MUST be placed.
- B. 1) Select 2 to 7 letters from the A-Z section to make a word of 2 to 7 letters in the 1st word column or row in the Word Girdle.
- 2) Place your selected letters in the spaces of the 1st word column or row, coloring the A-Z ! letters in as you use them in

your word.

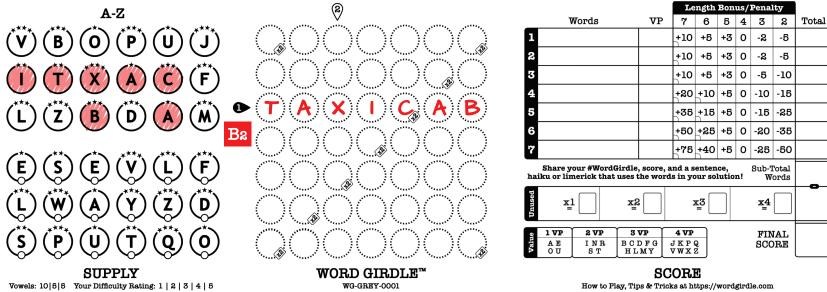
- C. Add your word to the 1st row of the Score tracker; tally the VP values of the letters: determine the word Length Bonus / Penalty, and calculate your word Total score.
- D. For each letter you used and colored in, activate an additional letter in the Supply by coloring in the dot below the

letter. Activated letters are available for use in words 2 to 7.

E. Locate the 2^{nd} word icon in the Word Girdle - this is where you MUST place your 2nd word. 1) Select 1 to 6 letters from the A-Z section and / or the activated Supply section to make a word of 2 to 7 letters in the 2nd word column or row. Your 2nd word MUST use a letter placed in your 1st word.

2) Place your selected letters in the spaces of the 2nd word column or row. coloring the letters in as you use them in your word.

F. Add your word to the 2nd row of the Score tracker, tally the VP values of the letters, determine the word Length Bonus / Penalty and calculate your word Total score.



©2024 Bright Idea Lab Inc. All rights reserved.

- G. For each letter you used and colored in. activate an additional letter in the Supply by coloring in the dot below the letter.
- H. Continue selecting letters. placing words, scoring your words and activating letters until you have placed EXACTLY 7 words in the Word Girdle.
- Tally your word scores to arrive I.

at your Sub-Total Words.

- J. For each word of 6 or 7 letters in length that you placed in the Word Girdle, cross out 1 unused letter in the A-Z or Supply sections; as you cross out the unused letter(s), color in the dot in the bottom left corner of the Length Bonus / Penalty box for the word - this helps lower the Unused letter total used to calculate vour final score.
- K. Count the unused letters of each VP value remaining in the A-Z and Supply, then add the counts to the appropriate boxes of the Unused row and multiply each total by its VP value.
- L. Total the Unused letter subtotals of each VP value in the far right box of the Unused row.
- M. Subtract the Unused total from the Sub-Total Words to arrive at

- N. Rate the difficulty of the Word Girdle.
- O. Write a sentence, haiku or limerick using the words in your solution.
- P. Share your sentence, haiku or limerick and a picture of your solution with your Word Girdle friends!

- A. Locate the 1^{st} word icon in the Word Girdle this is where your 1^{st} word MUST be placed.
- B. 1) Select 2 to 7 letters from the A-Z section to make a word of 2 to 7 letters in the 1st word column or row in the Word Girdle.

2) Place your selected letters in the spaces of the 1^{st} word column or row, coloring the A-Z letters in as you use them in

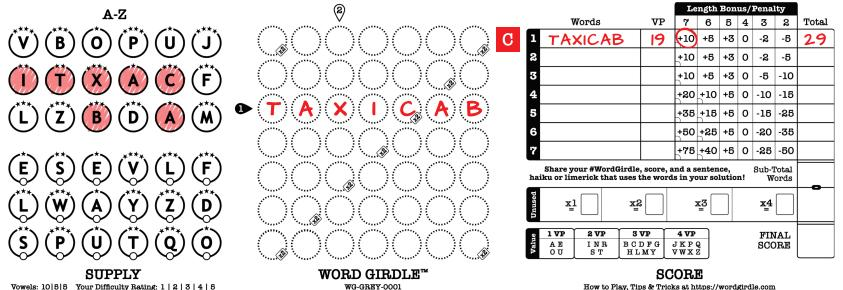
your word.

- C. Add your word to the 1st row of the Score tracker; tally the VP values of the letters; determine the word Length Bonus / Penalty, and calculate your word Total score.
- D. For each letter you used and colored in, activate an additional letter in the Supply by coloring in the dot below the

letter. Activated letters are available for use in words 2 to 7.

E. Locate the 2nd word icon in the Word Girdle – this is where you MUST place your 2nd word.
1) Select 1 to 6 letters from the A-Z section and / or the activated Supply section to make a word of 2 to 7 letters in the 2nd word column or row. Your 2nd word MUST use a letter placed in your 1st word. 2) Place your selected letters in the spaces of the 2nd word column or row, coloring the letters in as you use them in your word.

F. Add your word to the 2nd row of the Score tracker, tally the VP values of the letters, determine the word Length Bonus / Penalty and calculate your word Total score.



How to Play, Tips & Tricks at https://wordgirdle.com @2024 Bright Idea Lab Inc. All rights reserved.

- G. For each letter you used and colored in, activate an additional letter in the Supply by coloring in the dot below the letter.
- H. Continue selecting letters, placing words, scoring your words and activating letters until you have placed EXACTLY 7 words in the Word Girdle.
- I. Tally your word scores to arrive

at your Sub-Total Words.

- J. For each word of 6 or 7 letters in length that you placed in the Word Girdle, cross out 1 unused letter in the A-Z or Supply sections; as you cross out the unused letter(s), color in the dot in the bottom left corner of the Length Bonus / Penalty box for the word — this helps lower the Unused letter total used to calculate your final score.
- K. Count the unused letters of each VP value remaining in the A-Z and Supply, then add the counts to the appropriate boxes of the Unused row and multiply each total by its VP value.
- L. Total the Unused letter subtotals of each VP value in the far right box of the Unused row.
- M. Subtract the Unused total from the Sub-Total Words to arrive at

- N. Rate the difficulty of the Word Girdle.
- 0. Write a sentence, haiku or limerick using the words in your solution.
- P. Share your sentence, haiku or limerick and a picture of your solution with your Word Girdle friends!

- A. Locate the 1^{st} word icon in the Word Girdle this is where your 1^{st} word MUST be placed.
- B. 1) Select 2 to 7 letters from the A-Z section to make a word of 2 to 7 letters in the 1st word column or row in the Word Girdle.

2) Place your selected letters in the spaces of the 1^{st} word column or row, coloring the A-Z letters in as you use them in

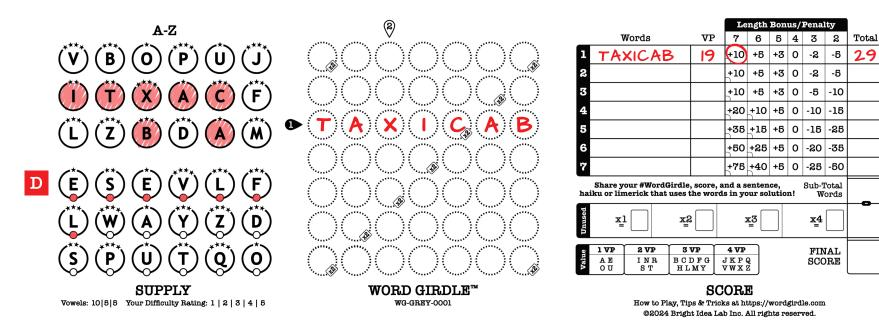
your word.

- C. Add your word to the 1st row of the Score tracker; tally the VP values of the letters; determine the word Length Bonus / Penalty, and calculate your word Total score.
- D. For each letter you used and colored in, activate an additional letter in the Supply by coloring in the dot below the

letter. Activated letters are available for use in words 2 to 7.

E. Locate the 2nd word icon in the Word Girdle – this is where you MUST place your 2nd word.
1) Select 1 to 6 letters from the A-Z section and / or the activated Supply section to make a word of 2 to 7 letters in the 2nd word column or row. Your 2nd word MUST use a letter placed in your 1st word. 2) Place your selected letters in the spaces of the 2^{nd} word column or row, coloring the letters in as you use them in your word.

F. Add your word to the 2nd row of the Score tracker, tally the VP values of the letters, determine the word Length Bonus / Penalty and calculate your word Total score.



G. For each letter you used and colored in, activate an additional letter in the Supply by coloring in the dot below the letter.

- H. Continue selecting letters, placing words, scoring your words and activating letters until you have placed EXACTLY 7 words in the Word Girdle.
- I. Tally your word scores to arrive

at your Sub-Total Words.

- J. For each word of 6 or 7 letters in length that you placed in the Word Girdle, cross out 1 unused letter in the A-Z or Supply sections; as you cross out the unused letter(s), color in the dot in the bottom left corner of the Length Bonus / Penalty box for the word — this helps lower the Unused letter total used to calculate your final score.
- K. Count the unused letters of each VP value remaining in the A-Z and Supply, then add the counts to the appropriate boxes of the Unused row and multiply each total by its VP value.
- L. Total the Unused letter subtotals of each VP value in the far right box of the Unused row.
- M. Subtract the Unused total from the Sub-Total Words to arrive at

- N. Rate the difficulty of the Word Girdle.
- 0. Write a sentence, haiku or limerick using the words in your solution.
- P. Share your sentence, haiku or limerick and a picture of your solution with your Word Girdle friends!

- A. Locate the 1^{st} word icon in the Word Girdle this is where your 1^{st} word MUST be placed.
- B. 1) Select 2 to 7 letters from the A-Z section to make a word of 2 to 7 letters in the 1st word column or row in the Word Girdle.

2) Place your selected letters in the spaces of the 1^{st} word column or row, coloring the A-Z letters in as you use them in


your word.

- C. Add your word to the 1st row of the Score tracker; tally the VP values of the letters; determine the word Length Bonus / Penalty, and calculate your word Total score.
- D. For each letter you used and colored in, activate an additional letter in the Supply by coloring in the dot below the

letter. Activated letters are available for use in words 2 to 7.

E. Locate the 2nd word icon in the Word Girdle – this is where you MUST place your 2nd word.
1) Select 1 to 6 letters from the A-Z section and / or the activated Supply section to make a word of 2 to 7 letters in the 2nd word column or row. Your 2nd word MUST use a letter placed in your 1st word. 2) Place your selected letters in the spaces of the 2nd word column or row, coloring the letters in as you use them in your word.

F. Add your word to the 2nd row of the Score tracker, tally the VP values of the letters, determine the word Length Bonus / Penalty and calculate your word Total score.



How to Play, Tips & Tricks at https://wordgirdle.com ©2024 Bright Idea Lab Inc. All rights reserved.

- G. For each letter you used and colored in, activate an additional letter in the Supply by coloring in the dot below the letter.
- H. Continue selecting letters, placing words, scoring your words and activating letters until you have placed EXACTLY 7 words in the Word Girdle.
- I. Tally your word scores to arrive

at your Sub-Total Words.

- J. For each word of 6 or 7 letters in length that you placed in the Word Girdle, cross out 1 unused letter in the A-Z or Supply sections; as you cross out the unused letter(s), color in the dot in the bottom left corner of the Length Bonus / Penalty box for the word — this helps lower the Unused letter total used to calculate your final score.
- K. Count the unused letters of each VP value remaining in the A-Z and Supply, then add the counts to the appropriate boxes of the Unused row and multiply each total by its VP value.
- L. Total the Unused letter subtotals of each VP value in the far right box of the Unused row.
- M. Subtract the Unused total from the Sub-Total Words to arrive at

- N. Rate the difficulty of the Word Girdle.
- 0. Write a sentence, haiku or limerick using the words in your solution.
- P. Share your sentence, haiku or limerick and a picture of your solution with your Word Girdle friends!

- A. Locate the 1^{st} word icon in the Word Girdle this is where your 1^{st} word MUST be placed.
- B. 1) Select 2 to 7 letters from the A-Z section to make a word of 2 to 7 letters in the 1st word column or row in the Word Girdle.

2) Place your selected letters in the spaces of the 1^{st} word column or row, coloring the A-Z letters in as you use them in

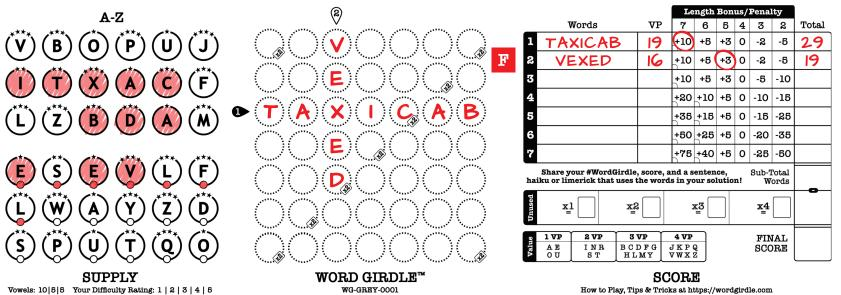
your word.

- C. Add your word to the 1st row of the Score tracker; tally the VP values of the letters; determine the word Length Bonus / Penalty, and calculate your word Total score.
- D. For each letter you used and colored in, activate an additional letter in the Supply by coloring in the dot below the

letter. Activated letters are available for use in words 2 to 7.

E. Locate the 2nd word icon in the Word Girdle – this is where you MUST place your 2nd word.
1) Select 1 to 6 letters from the A-Z section and / or the activated Supply section to make a word of 2 to 7 letters in the 2nd word column or row. Your 2nd word MUST use a letter placed in your 1st word. 2) Place your selected letters in the spaces of the 2nd word column or row, coloring the letters in as you use them in your word.

F. Add your word to the 2nd row of the Score tracker, tally the VP values of the letters, determine the word Length Bonus / Penalty and calculate your word Total score.



Iow to Play, Tips & Tricks at https://wordgirdle.com ©2024 Bright Idea Lab Inc. All rights reserved.

- G. For each letter you used and colored in, activate an additional letter in the Supply by coloring in the dot below the letter.
- H. Continue selecting letters, placing words, scoring your words and activating letters until you have placed EXACTLY 7 words in the Word Girdle.
- I. Tally your word scores to arrive

at your Sub-Total Words.

- J. For each word of 6 or 7 letters in length that you placed in the Word Girdle, cross out 1 unused letter in the A-Z or Supply sections; as you cross out the unused letter(s), color in the dot in the bottom left corner of the Length Bonus / Penalty box for the word — this helps lower the Unused letter total used to calculate your final score.
- K. Count the unused letters of each VP value remaining in the A-Z and Supply, then add the counts to the appropriate boxes of the Unused row and multiply each total by its VP value.
- L. Total the Unused letter subtotals of each VP value in the far right box of the Unused row.
- M. Subtract the Unused total from the Sub-Total Words to arrive at

- N. Rate the difficulty of the Word Girdle.
- 0. Write a sentence, haiku or limerick using the words in your solution.
- P. Share your sentence, haiku or limerick and a picture of your solution with your Word Girdle friends!

- A. Locate the 1^{st} word icon in the Word Girdle this is where your 1^{st} word MUST be placed.
- B. 1) Select 2 to 7 letters from the A-Z section to make a word of 2 to 7 letters in the 1st word column or row in the Word Girdle.

2) Place your selected letters in the spaces of the 1^{st} word column or row, coloring the A-Z letters in as you use them in

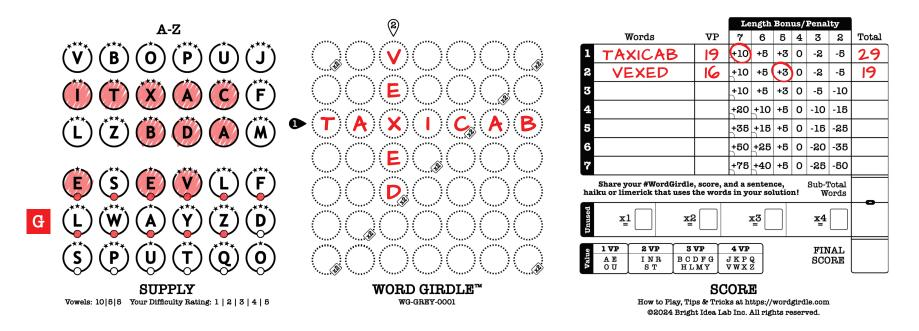
your word.

- C. Add your word to the 1st row of the Score tracker; tally the VP values of the letters; determine the word Length Bonus / Penalty, and calculate your word Total score.
- D. For each letter you used and colored in, activate an additional letter in the Supply by coloring in the dot below the

letter. Activated letters are available for use in words 2 to 7.

E. Locate the 2nd word icon in the Word Girdle – this is where you MUST place your 2nd word.
1) Select 1 to 6 letters from the A-Z section and / or the activated Supply section to make a word of 2 to 7 letters in the 2nd word column or row. Your 2nd word MUST use a letter placed in your 1st word. 2) Place your selected letters in the spaces of the 2nd word column or row, coloring the letters in as you use them in your word.

F. Add your word to the 2nd row of the Score tracker, tally the VP values of the letters, determine the word Length Bonus / Penalty and calculate your word Total score.



- G. For each letter you used and colored in, activate an additional letter in the Supply by coloring in the dot below the letter.
- H. Continue selecting letters, placing words, scoring your words and activating letters until you have placed EXACTLY 7 words in the Word Girdle.
- I. Tally your word scores to arrive

at your Sub-Total Words.

- J. For each word of 6 or 7 letters in length that you placed in the Word Girdle, cross out 1 unused letter in the A-Z or Supply sections; as you cross out the unused letter(s), color in the dot in the bottom left corner of the Length Bonus / Penalty box for the word — this helps lower the Unused letter total used to calculate your final score.
- K. Count the unused letters of each VP value remaining in the A-Z and Supply, then add the counts to the appropriate boxes of the Unused row and multiply each total by its VP value.
- L. Total the Unused letter subtotals of each VP value in the far right box of the Unused row.
- M. Subtract the Unused total from the Sub-Total Words to arrive at

- N. Rate the difficulty of the Word Girdle.
- 0. Write a sentence, haiku or limerick using the words in your solution.
- P. Share your sentence, haiku or limerick and a picture of your solution with your Word Girdle friends!

- A. Locate the 1^{st} word icon in the Word Girdle this is where your 1^{st} word MUST be placed.
- B. 1) Select 2 to 7 letters from the A-Z section to make a word of 2 to 7 letters in the 1st word column or row in the Word Girdle.

2) Place your selected letters in the spaces of the 1^{st} word column or row, coloring the A-Z letters in as you use them in

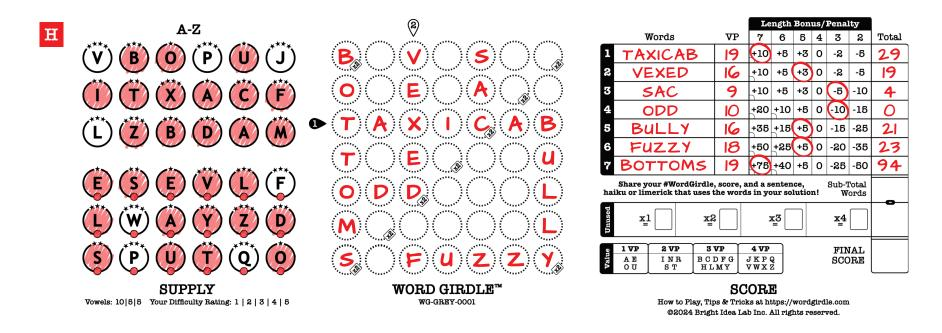
your word.

- C. Add your word to the 1st row of the Score tracker; tally the VP values of the letters; determine the word Length Bonus / Penalty, and calculate your word Total score.
- D. For each letter you used and colored in, activate an additional letter in the Supply by coloring in the dot below the

letter. Activated letters are available for use in words 2 to 7.

E. Locate the 2nd word icon in the Word Girdle – this is where you MUST place your 2nd word.
1) Select 1 to 6 letters from the A-Z section and / or the activated Supply section to make a word of 2 to 7 letters in the 2nd word column or row. Your 2nd word MUST use a letter placed in your 1st word. 2) Place your selected letters in the spaces of the 2nd word column or row, coloring the letters in as you use them in your word.

F. Add your word to the 2nd row of the Score tracker, tally the VP values of the letters, determine the word Length Bonus / Penalty and calculate your word Total score.



G. For each letter you used and colored in, activate an additional letter in the Supply by coloring in the dot below the letter.

H. Continue selecting letters, placing words, scoring your words and activating letters until you have placed EXACTLY 7 words in the Word Girdle.

I. Tally your word scores to arrive

at your Sub-Total Words.

- J. For each word of 6 or 7 letters in length that you placed in the Word Girdle, cross out 1 unused letter in the A-Z or Supply sections; as you cross out the unused letter(s), color in the dot in the bottom left corner of the Length Bonus / Penalty box for the word — this helps lower the Unused letter total used to calculate your final score.
- K. Count the unused letters of each VP value remaining in the A-Z and Supply, then add the counts to the appropriate boxes of the Unused row and multiply each total by its VP value.
- L. Total the Unused letter subtotals of each VP value in the far right box of the Unused row.
- M. Subtract the Unused total from the Sub-Total Words to arrive at

- N. Rate the difficulty of the Word Girdle.
- 0. Write a sentence, haiku or limerick using the words in your solution.
- P. Share your sentence, haiku or limerick and a picture of your solution with your Word Girdle friends!

- A. Locate the 1^{st} word icon in the Word Girdle this is where your 1^{st} word MUST be placed.
- B. 1) Select 2 to 7 letters from the A-Z section to make a word of 2 to 7 letters in the 1st word column or row in the Word Girdle.

2) Place your selected letters in the spaces of the 1^{st} word column or row, coloring the A-Z letters in as you use them in


your word.

- C. Add your word to the 1st row of the Score tracker; tally the VP values of the letters; determine the word Length Bonus / Penalty, and calculate your word Total score.
- D. For each letter you used and colored in, activate an additional letter in the Supply by coloring in the dot below the

letter. Activated letters are available for use in words 2 to 7.

E. Locate the 2nd word icon in the Word Girdle – this is where you MUST place your 2nd word.
1) Select 1 to 6 letters from the A-Z section and / or the activated Supply section to make a word of 2 to 7 letters in the 2nd word column or row. Your 2nd word MUST use a letter placed in your 1st word. 2) Place your selected letters in the spaces of the 2nd word column or row, coloring the letters in as you use them in your word.

F. Add your word to the 2nd row of the Score tracker, tally the VP values of the letters, determine the word Length Bonus / Penalty and calculate your word Total score.



- G. For each letter you used and colored in, activate an additional letter in the Supply by coloring in the dot below the letter.
- H. Continue selecting letters, placing words, scoring your words and activating letters until you have placed EXACTLY 7 words in the Word Girdle.

```
I. Tally your word scores to arrive
```

at your Sub-Total Words.

- J. For each word of 6 or 7 letters in length that you placed in the Word Girdle, cross out 1 unused letter in the A-Z or Supply sections; as you cross out the unused letter(s), color in the dot in the bottom left corner of the Length Bonus / Penalty box for the word — this helps lower the Unused letter total used to calculate your final score.
- K. Count the unused letters of each VP value remaining in the A-Z and Supply, then add the counts to the appropriate boxes of the Unused row and multiply each total by its VP value.
- L. Total the Unused letter subtotals of each VP value in the far right box of the Unused row.
- M. Subtract the Unused total from the Sub-Total Words to arrive at

- N. Rate the difficulty of the Word Girdle.
- 0. Write a sentence, haiku or limerick using the words in your solution.
- P. Share your sentence, haiku or limerick and a picture of your solution with your Word Girdle friends!

- A. Locate the 1^{st} word icon in the Word Girdle this is where your 1^{st} word MUST be placed.
- B. 1) Select 2 to 7 letters from the A-Z section to make a word of 2 to 7 letters in the 1st word column or row in the Word Girdle.

2) Place your selected letters in the spaces of the 1^{st} word column or row, coloring the A-Z letters in as you use them in

your word.

- C. Add your word to the 1st row of the Score tracker; tally the VP values of the letters; determine the word Length Bonus / Penalty, and calculate your word Total score.
- D. For each letter you used and colored in, activate an additional letter in the Supply by coloring in the dot below the

letter. Activated letters are available for use in words 2 to 7.

E. Locate the 2nd word icon in the Word Girdle – this is where you MUST place your 2nd word.
1) Select 1 to 6 letters from the A-Z section and / or the activated Supply section to make a word of 2 to 7 letters in the 2nd word column or row. Your 2nd word MUST use a letter placed in your 1st word. 2) Place your selected letters in the spaces of the 2nd word column or row, coloring the letters in as you use them in your word.

F. Add your word to the 2nd row of the Score tracker, tally the VP values of the letters, determine the word Length Bonus / Penalty and calculate your word Total score.

A-Z	2	Length Bonus/Penalty					
	,	Words VP 7 6 5 4 3 2 Total	_				
	$\langle \mathbf{B} \rangle \langle \langle \mathbf{V} \rangle \langle \mathbf{V} \rangle \langle \mathbf{S} \rangle \langle \mathbf{S} \rangle \langle \mathbf{S} \rangle$	1 TAXICAB 19 +10 +5 +3 0 -2 -5 29					
		2 VEXED 16 +10 +5 +3 0 -2 -5 19					
		3 SAC 9 +10 +5 +3 0 5 -10 4					
		4 ODD 0 +20 +10 +5 0 -10 -15 0					
$(\hat{\mathbf{L}})(\hat{\mathbf{Z}})(\hat{\mathbf{B}})(\hat{\mathbf{D}})(\hat{\mathbf{A}})(\hat{\mathbf{M}})$		5 BULLY 16 +35 +15 +5 0 -15 -25 21					
		6 FUZZY 18 +50 +25 +5 0 -20 -35 23					
		7 BOTTOMS 19 +75 +40 +5 0 -25 -50 94					
	$(\mathbf{O}(\mathbf{P})(\mathbf{P}_{\mathbf{A}})))$	Share your #WordGirdle, score, and a sentence, haiku or limerick that uses the words in your solution! Words	1				
(\$) (P) (U) (T) (Q) (O)	S, FUZZY,	1 2 VP 3 4 VP A A INR B C D FINAL O U S T H LMY VWXZ					
SUPPLY	WORD GIRDLE [™]	SCORE					
Vowels: 10 5 5 Your Difficulty Rating: 1 2 3 4 5	WG-GREY-0001	How to Play, Tips & Tricks at https://wordgirdle.com ©2024 Bright Idea Lab Inc. All rights reserved.					

- G. For each letter you used and colored in, activate an additional letter in the Supply by coloring in the dot below the letter.
- H. Continue selecting letters, placing words, scoring your words and activating letters until you have placed EXACTLY 7 words in the Word Girdle.
- I. Tally your word scores to arrive

at your Sub-Total Words.

- J. For each word of 6 or 7 letters in length that you placed in the Word Girdle, cross out 1 unused letter in the A-Z or Supply sections; as you cross out the unused letter(s), color in the dot in the bottom left corner of the Length Bonus / Penalty box for the word — this helps lower the Unused letter total used to calculate your final score.
- K. Count the unused letters of each VP value remaining in the A-Z and Supply, then add the counts to the appropriate boxes of the Unused row and multiply each total by its VP value.
- L. Total the Unused letter subtotals of each VP value in the far right box of the Unused row.
- M. Subtract the Unused total from the Sub-Total Words to arrive at

your Final Score.

- N. Rate the difficulty of the Word Girdle.
- 0. Write a sentence, haiku or limerick using the words in your solution.
- P. Share your sentence, haiku or limerick and a picture of your solution with your Word Girdle friends!

Copyright 2023 - 2025 Bright Idea Lab Inc. All rights reserved. Page 12

- A. Locate the 1^{st} word icon in the Word Girdle this is where your 1^{st} word MUST be placed.
- B. 1) Select 2 to 7 letters from the A-Z section to make a word of 2 to 7 letters in the 1st word column or row in the Word Girdle.

2) Place your selected letters in the spaces of the 1^{st} word column or row, coloring the A-Z letters in as you use them in

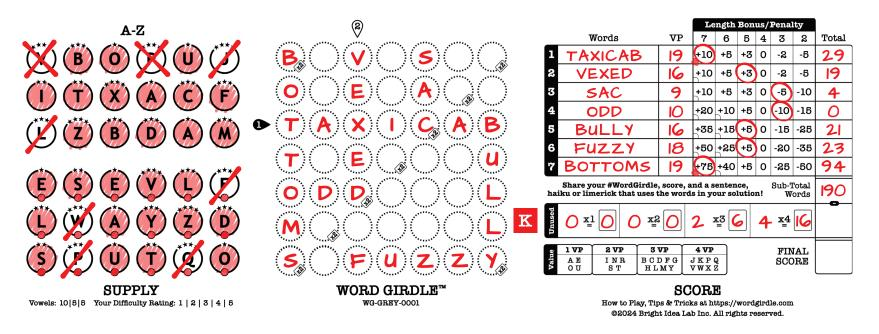
your word.

- C. Add your word to the 1st row of the Score tracker; tally the VP values of the letters; determine the word Length Bonus / Penalty, and calculate your word Total score.
- D. For each letter you used and colored in, activate an additional letter in the Supply by coloring in the dot below the

letter. Activated letters are available for use in words 2 to 7.

E. Locate the 2nd word icon in the Word Girdle – this is where you MUST place your 2nd word.
1) Select 1 to 6 letters from the A-Z section and / or the activated Supply section to make a word of 2 to 7 letters in the 2nd word column or row. Your 2nd word MUST use a letter placed in your 1st word. 2) Place your selected letters in the spaces of the 2nd word column or row, coloring the letters in as you use them in your word.

F. Add your word to the 2nd row of the Score tracker, tally the VP values of the letters, determine the word Length Bonus / Penalty and calculate your word Total score.



- G. For each letter you used and colored in, activate an additional letter in the Supply by coloring in the dot below the letter.
- H. Continue selecting letters, placing words, scoring your words and activating letters until you have placed EXACTLY 7 words in the Word Girdle.
- I. Tally your word scores to arrive

at your Sub-Total Words.

- J. For each word of 6 or 7 letters in length that you placed in the Word Girdle, cross out 1 unused letter in the A-Z or Supply sections; as you cross out the unused letter(s), color in the dot in the bottom left corner of the Length Bonus / Penalty box for the word — this helps lower the Unused letter total used to calculate your final score.
- K. Count the unused letters of each VP value remaining in the A-Z and Supply, then add the counts to the appropriate boxes of the Unused row and multiply each total by its VP value.
- L. Total the Unused letter subtotals of each VP value in the far right box of the Unused row.
- M. Subtract the Unused total from the Sub-Total Words to arrive at

- N. Rate the difficulty of the Word Girdle.
- 0. Write a sentence, haiku or limerick using the words in your solution.
- P. Share your sentence, haiku or limerick and a picture of your solution with your Word Girdle friends!

- A. Locate the 1^{st} word icon in the Word Girdle this is where your 1^{st} word MUST be placed.
- B. 1) Select 2 to 7 letters from the A-Z section to make a word of 2 to 7 letters in the 1st word column or row in the Word Girdle.

2) Place your selected letters in the spaces of the 1^{st} word column or row, coloring the A-Z letters in as you use them in


your word.

- C. Add your word to the 1st row of the Score tracker; tally the VP values of the letters; determine the word Length Bonus / Penalty, and calculate your word Total score.
- D. For each letter you used and colored in, activate an additional letter in the Supply by coloring in the dot below the

letter. Activated letters are available for use in words 2 to 7.

E. Locate the 2nd word icon in the Word Girdle – this is where you MUST place your 2nd word.
1) Select 1 to 6 letters from the A-Z section and / or the activated Supply section to make a word of 2 to 7 letters in the 2nd word column or row. Your 2nd word MUST use a letter placed in your 1st word. 2) Place your selected letters in the spaces of the 2nd word column or row, coloring the letters in as you use them in your word.

F. Add your word to the 2nd row of the Score tracker, tally the VP values of the letters, determine the word Length Bonus / Penalty and calculate your word Total score.



- G. For each letter you used and colored in, activate an additional letter in the Supply by coloring in the dot below the letter.
- H. Continue selecting letters, placing words, scoring your words and activating letters until you have placed EXACTLY 7 words in the Word Girdle.
- I. Tally your word scores to arrive

at your Sub-Total Words.

- J. For each word of 6 or 7 letters in length that you placed in the Word Girdle, cross out 1 unused letter in the A-Z or Supply sections; as you cross out the unused letter(s), color in the dot in the bottom left corner of the Length Bonus / Penalty box for the word — this helps lower the Unused letter total used to calculate your final score.
- K. Count the unused letters of each VP value remaining in the A-Z and Supply, then add the counts to the appropriate boxes of the Unused row and multiply each total by its VP value.
- L. Total the Unused letter subtotals of each VP value in the far right box of the Unused row.
- M. Subtract the Unused total from the Sub-Total Words to arrive at

- N. Rate the difficulty of the Word Girdle.
- 0. Write a sentence, haiku or limerick using the words in your solution.
- P. Share your sentence, haiku or limerick and a picture of your solution with your Word Girdle friends!

- A. Locate the 1^{st} word icon in the Word Girdle this is where your 1^{st} word MUST be placed.
- B. 1) Select 2 to 7 letters from the A-Z section to make a word of 2 to 7 letters in the 1st word column or row in the Word Girdle.

2) Place your selected letters in the spaces of the 1^{st} word column or row, coloring the A-Z letters in as you use them in


your word.

- C. Add your word to the 1st row of the Score tracker; tally the VP values of the letters; determine the word Length Bonus / Penalty, and calculate your word Total score.
- D. For each letter you used and colored in, activate an additional letter in the Supply by coloring in the dot below the

letter. Activated letters are available for use in words 2 to 7.

E. Locate the 2nd word icon in the Word Girdle – this is where you MUST place your 2nd word.
1) Select 1 to 6 letters from the A-Z section and / or the activated Supply section to make a word of 2 to 7 letters in the 2nd word column or row. Your 2nd word MUST use a letter placed in your 1st word. 2) Place your selected letters in the spaces of the 2nd word column or row, coloring the letters in as you use them in your word.

F. Add your word to the 2nd row of the Score tracker, tally the VP values of the letters, determine the word Length Bonus / Penalty and calculate your word Total score.



- G. For each letter you used and colored in, activate an additional letter in the Supply by coloring in the dot below the letter.
- H. Continue selecting letters, placing words, scoring your words and activating letters until you have placed EXACTLY 7 words in the Word Girdle.
- I. Tally your word scores to arrive

at your Sub-Total Words.

- J. For each word of 6 or 7 letters in length that you placed in the Word Girdle, cross out 1 unused letter in the A-Z or Supply sections; as you cross out the unused letter(s), color in the dot in the bottom left corner of the Length Bonus / Penalty box for the word — this helps lower the Unused letter total used to calculate your final score.
- K. Count the unused letters of each VP value remaining in the A-Z and Supply, then add the counts to the appropriate boxes of the Unused row and multiply each total by its VP value.
- L. Total the Unused letter subtotals of each VP value in the far right box of the Unused row.
- M. Subtract the Unused total from the Sub-Total Words to arrive at

- N. Rate the difficulty of the Word Girdle.
- 0. Write a sentence, haiku or limerick using the words in your solution.
- P. Share your sentence, haiku or limerick and a picture of your solution with your Word Girdle friends!

- A. Locate the 1^{st} word icon in the Word Girdle this is where your 1^{st} word MUST be placed.
- B. 1) Select 2 to 7 letters from the A-Z section to make a word of 2 to 7 letters in the 1st word column or row in the Word Girdle.

2) Place your selected letters in the spaces of the 1^{st} word column or row, coloring the A-Z letters in as you use them in

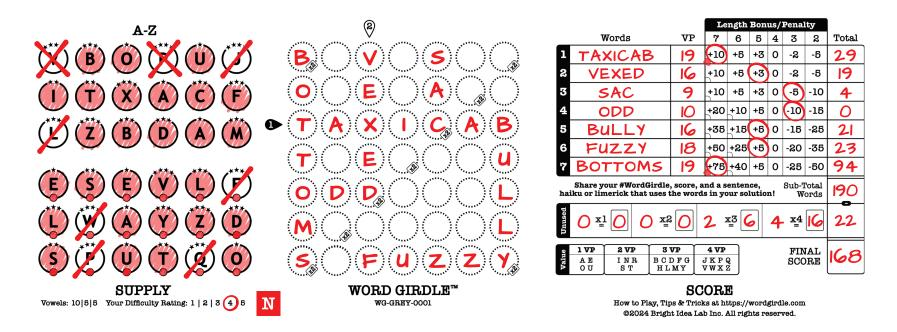
your word.

- C. Add your word to the 1st row of the Score tracker; tally the VP values of the letters; determine the word Length Bonus / Penalty, and calculate your word Total score.
- D. For each letter you used and colored in, activate an additional letter in the Supply by coloring in the dot below the

letter. Activated letters are available for use in words 2 to 7.

E. Locate the 2nd word icon in the Word Girdle – this is where you MUST place your 2nd word.
1) Select 1 to 6 letters from the A-Z section and / or the activated Supply section to make a word of 2 to 7 letters in the 2nd word column or row. Your 2nd word MUST use a letter placed in your 1st word. 2) Place your selected letters in the spaces of the 2nd word column or row, coloring the letters in as you use them in your word.

F. Add your word to the 2nd row of the Score tracker, tally the VP values of the letters, determine the word Length Bonus / Penalty and calculate your word Total score.



- G. For each letter you used and colored in, activate an additional letter in the Supply by coloring in the dot below the letter.
- H. Continue selecting letters, placing words, scoring your words and activating letters until you have placed EXACTLY 7 words in the Word Girdle.
- I. Tally your word scores to arrive

at your Sub-Total Words.

- J. For each word of 6 or 7 letters in length that you placed in the Word Girdle, cross out 1 unused letter in the A-Z or Supply sections; as you cross out the unused letter(s), color in the dot in the bottom left corner of the Length Bonus / Penalty box for the word — this helps lower the Unused letter total used to calculate your final score.
- K. Count the unused letters of each VP value remaining in the A-Z and Supply, then add the counts to the appropriate boxes of the Unused row and multiply each total by its VP value.
- L. Total the Unused letter subtotals of each VP value in the far right box of the Unused row.
- M. Subtract the Unused total from the Sub-Total Words to arrive at

- N. Rate the difficulty of the Word Girdle.
- O. Write a sentence, haiku or limerick using the words in your solution.
- P. Share your sentence, haiku or limerick and a picture of your solution with your Word Girdle friends!

- A. Locate the 1^{st} word icon in the Word Girdle this is where your 1^{st} word MUST be placed.
- B. 1) Select 2 to 7 letters from the A-Z section to make a word of 2 to 7 letters in the 1st word column or row in the Word Girdle.

2) Place your selected letters in the spaces of the 1^{st} word column or row, coloring the A-Z letters in as you use them in

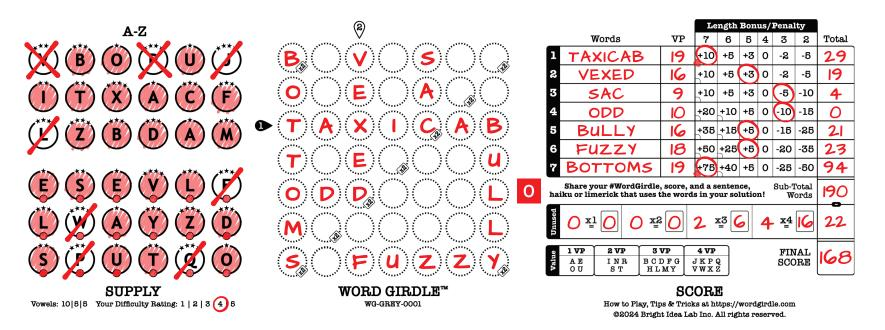
your word.

- C. Add your word to the 1st row of the Score tracker; tally the VP values of the letters; determine the word Length Bonus / Penalty, and calculate your word Total score.
- D. For each letter you used and colored in, activate an additional letter in the Supply by coloring in the dot below the

letter. Activated letters are available for use in words 2 to 7.

E. Locate the 2nd word icon in the Word Girdle – this is where you MUST place your 2nd word.
1) Select 1 to 6 letters from the A-Z section and / or the activated Supply section to make a word of 2 to 7 letters in the 2nd word column or row. Your 2nd word MUST use a letter placed in your 1st word. 2) Place your selected letters in the spaces of the 2nd word column or row, coloring the letters in as you use them in your word.

F. Add your word to the 2nd row of the Score tracker, tally the VP values of the letters, determine the word Length Bonus / Penalty and calculate your word Total score.



- G. For each letter you used and colored in, activate an additional letter in the Supply by coloring in the dot below the letter.
- H. Continue selecting letters, placing words, scoring your words and activating letters until you have placed EXACTLY 7 words in the Word Girdle.
- I. Tally your word scores to arrive

at your Sub-Total Words.

- J. For each word of 6 or 7 letters in length that you placed in the Word Girdle, cross out 1 unused letter in the A-Z or Supply sections; as you cross out the unused letter(s), color in the dot in the bottom left corner of the Length Bonus / Penalty box for the word — this helps lower the Unused letter total used to calculate your final score.
- K. Count the unused letters of each VP value remaining in the A-Z and Supply, then add the counts to the appropriate boxes of the Unused row and multiply each total by its VP value.
- L. Total the Unused letter subtotals of each VP value in the far right box of the Unused row.
- M. Subtract the Unused total from the Sub-Total Words to arrive at

your Final Score.

- N. Rate the difficulty of the Word Girdle.
- O. Write a sentence, haiku or limerick using the words in your solution.
- P. Share your sentence, haiku or limerick and a picture of your solution with your Word Girdle friends!

Copyright 2023 - 2025 Bright Idea Lab Inc. All rights reserved. Page 17